







Sponsored in part by a generous grant from





Jewish Community Study

Population	4
Political Views	6
Geography	7
Age	8
Children	9
Religious Life	10
Intermarriage	11
Israel	12
Anti-Semitism	13
Health	14
Financial Wellbeing	15
Engagement	16
Education	18
Recommendations	10

2022 Jewish Community Study

he 2022 Delaware Jewish
Community Study is a snapshot of the population of Jewish Delaware and the Brandywine Valley. The study will help us understand our strengths, needs, and potential by answering questions about the size and composition of our community, as well as the ways we engage Jewishly. It will form the basis of many critical policy discussions over the coming months and years to make better and more informed decisions about the strategies we choose to keep our community vibrant.

The 2022 Delaware Jewish Community Study was made possible through the generous support of the Jewish Federation of Delaware's Jewish Fund for the Future and the Mandel Foundation. A Steering Committee, carefully chosen to reflect our diverse synagogues, Jewish institutions, and geography, offered input throughout the process

The Study was prepared by a highly experienced, well-trained, and independent professional team from Brandeis University's Maurice and Marilyn Cohen Center for Modern Jewish Studies (CMJS). The Cohen Center is also the home of the Steinhardt Social Research Institute (SSRI). They have collectively completed more than 25 studies in other local Jewish communities.

This executive summary includes highlights and key trends that our community leadership and researchers have identified. The complete data set and information, which will be in the public domain, will be analyzed in the years ahead to help our Jewish community take a data-driven approach to build community.

We are confident the information revealed through this study will help us strengthen and enhance connections to Jewish life in our community, in Israel and around the world.

L' Shalom,

Russell C. Silberghid

Russ Silberglied Board Chair Seth Katzen

President & Chief Executive Officer

2022 COMMUNITY STUDY OF JEWISH DELAWARE & THE BRANDYWINE VALLEY

CO-CHAIRS

Richard A. Levine

Leslie Newman

STEERING COMMMITTEE

Susan Aaronson
Rabbi Michael Beals
Paul Fine
Jennifer Goldstein
Danny Haas
Jack Jacobs
Arlene Johnson

Robin Karol-Eng Cindy Konowitz Michael Longwill Jesse Miller Gina Schoenberg William Wagner

PROFESSIONAL STAFF

Seth J. Katzen

Hilary Stiebel



34,000

TOTAL INDIVIDUALS IN 12,600 JEWISH HOUSEHOLDS*

25,900 8,100 NON-JEWS

22,400 3,500 FOR STANDARD STANDA

ADULTS

CHILDREN

* *A Jewish household is defined as including at least one Jewish adult.



JEWISH ADULTS YOUNGER THAN 64

JEWISH ADULTS 65 OR OLDER*

36%

AVERAGE MEDIAN AGE OF ALL JEWISH INDIVIDUALS**



NATIONAL AVERAGE IS 55

	JEWISH DELAWARE/BV (%)	DELAWARE/BV (ACS 202; %)	US JEWS (PEW;%)
18-44	31	42	43
45-64	32	34	27
65-74	26	14	17
75+	10	10	13
TOTAL	100	100	100

^{*}ACS - Census Bureau's American Community Survey
** PEW Pew Research Center - Jewish Americans 2020



5,600

There are 5,600 children living in Jewish households in Delaware and the Brandywine Valley. Of these, 3,500 (62%) are being raised Jewish in some way, either by religion, secularly or culturally, or as Jewish



17% of Jewish children are enrolled in a Jewish preschool.



20% of children in grades K-12 are enrolled in some form of Jewish school.

This share includes 1% in Jewish day school and 19% in a part-time school.



38% of Jewish children in grades K-12 participated in at least one form of informal education in the 2021-2022 academic year, which could include Jewish day or overnight camp, youth group, peer Israel trip, or Jewish tutoring or classes.

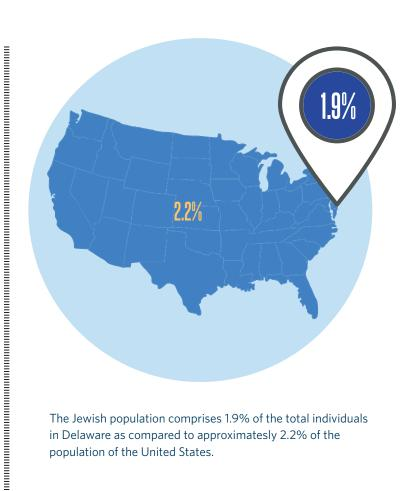


36% of children between ages 0-12 have received books and materials from PJ Library.

HOUSEHOLDS

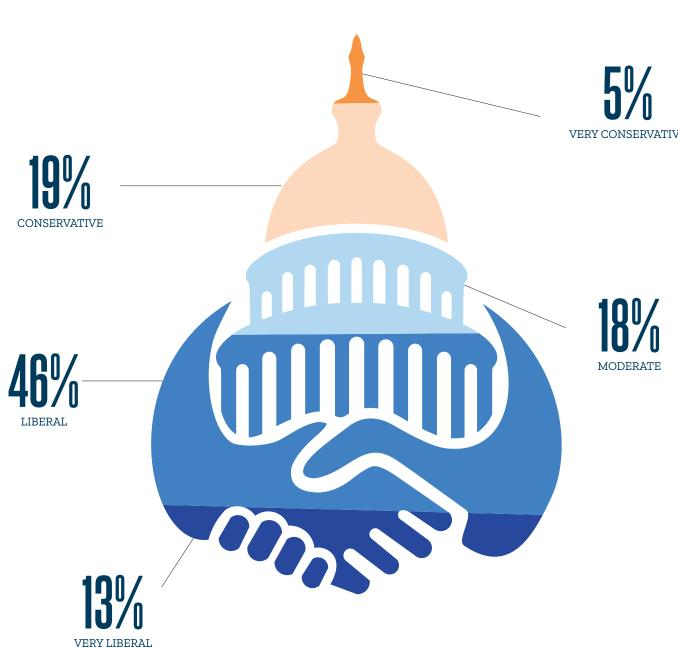
HOUSEHOLDS WITH CHILDREN	23%
COUPLES WITHOUT CHILDREN	30%
SINGLES WITHOUT CHILDREN	15%
MULTI-GENERATIONAL ADULTS	31%

7% OF JEWISH HOUSEHOLDS INCLUDE SOMEONE, JEWISH OR NOT JEWISH, WHO IS LGBTQ+

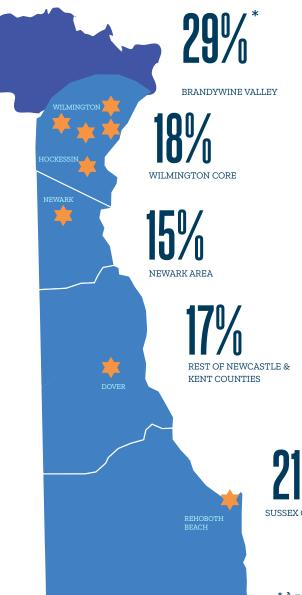


The Jewish population comprises 1.9% of the total individuals in Delaware as compared to approximatesly 2.2% of the population of the United States.









HOUSEHOLDS

Jewish households are fairly evenly distributed across the five key regions of Delaware and the Brandywine Valley.

- 29%	BRANDYWINE VALLEY
- 18%	WILMINGTON CORE
_ 15%	NEWARK AREA
_ 17%	REST OF NEWCASTLE & KENT COUNTIES
- 21%	SUSSEX COUNTY

DELAWARE SYNAGOGUES

NEW CASTLE COUNTY

ADAS KODESCH SHEL EMETH

CHABAD OF DELAWARE

COMMUNITY HAVURAH/HOCKESSIN

CONGREGATION BETH EMETH

CONGREGATION BETH SHALOM

TEMPLE BETH EL/NEWARK

KENT COUNTY

CONGREGATION BETH SHOLOM/DOVER

SUSSEX COUNTY

SEASIDE JEWISH COMMUNITY/REHOBOTH BEACH

^{*} A number of Jewish households in the Brandywine Valley participate in Jewish synagogues and organizations outside of the service area of Jewish Federation of Delaware.



31%-

31% of households are affiliated with a local Jewish Congregation which is slightly lower than the national average of 35%.



FOUR DISTINCT PATTERNS OF BEHVIOR EMERGE FROM THE DATA

MINIMALLY INVOLVED

(Invlolvement in few aspects of Jewish life)

38%

HOLIDAY

(High level of participation in holiday services)

24%

PERSONAL

(High involvement in holiday ritual but not service attendance)

19%

IMMERSED

(High involvement in most aspects of Jewish life)

19%

FOR JEWISH ADULTS IN A TYPICAL YEAR:





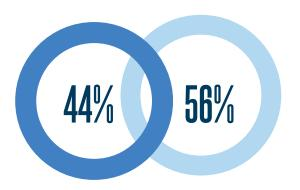




HOUSEHOLDS

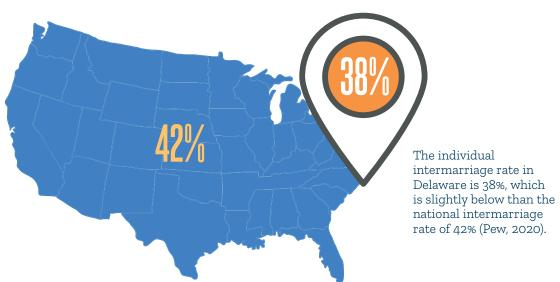


71% of Jewish households include a couple who is married, engaged or partnered.



Of these couples, 44% are inmarried* (married to a Jewish person) and 56% are intermarried**.

INDIVIDUALS



- * Inmarried: Two partners currently Jewish
- ** Intermarried: One partner currently Jewish



470/ of adults have been to Israel at least once.

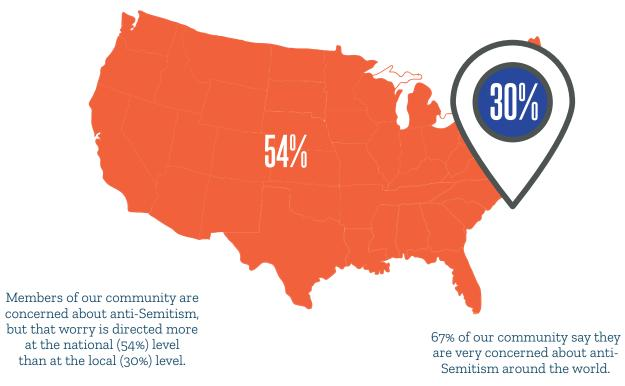
This includes

36% of age-eligible Jewish adults have been on a Birthright Israel trip. The rate for US
Jewish adults is 58%
which is lower than
our community rate.

OF DELAWARE & THE
BRANDYWINE VALLEY
JEWISH ADULTS
FEEL AT LEAST
SOMEWHAT CONNECTED

50/0
FOLLOW THE NEWS ON ISRAEL SOMEWHAT OR VERY CLOSELY





18%

18% of our community said they personally experienced one or more incidents of anti-Semitism in the past year.



18%

18% are serving as primary caregivers for a relative, separate from routine childcare.

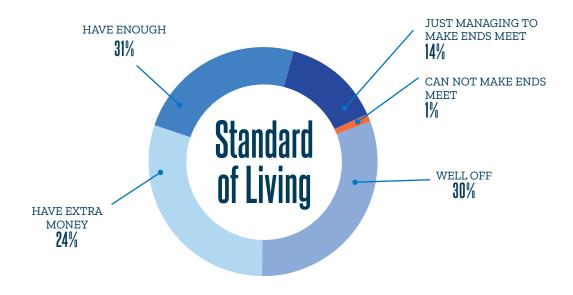
19%

19% of Jewish households include at least one person who is limited in their work, school or activities by some sort of health issue, special need or disablilty.



58% of Jewish adults felt that emotional or mental health difficulties hurt their ability to live their day-to-day lives sometimes, often, or all the time during the previous week





HAD TO CHANGE OR LIMIT THEIR INVOLVEMENT IN JEWISH LIFE DUE TO FINANCES

14%

DID NOT ENROLL IN JEWISH SCHOOLS OR CAMP FOR FINANCIAL REASONS

11%



Jews in our community engage with programming offered by both Jewish and non-Jewish organizations.

67%

HAVE ATTENDED A

JEWISH PROGRAM

OF SOME KIND

76%

HAVE READ MATERIALS
FROM A LOCAL JEWISH
ORGANIZATION

HAVE ATTENDED A
PROGRAM AT THE
JEWISH FEDERATION OF
DELAWARE

Participation in informal and cultural Jewish activities, not necessarily sponsored by an organization, in the last year:

910/0
ATE JEWISH FOOD,
OUTSIDE OF A HOLIDAY
OR SHABBAT MEAL

53//
PARTICIPATED IN
ONLINE JEWISH
GROUPS

910/ DISCUSSED JEWISH TOPICS 300/ 30/0 STUDIED JEWISH TEXTS

Where do people get their information?

(Can be from multiple sources)

THE JEWISH VOICE / JEWISH LIVING DELAWARE	17%
NEWSLETTER	42%
ONLINE SOURCES	46%
NON-JEWISH LOCAL MEDIA	56%

CAUSES

What causes/interests are important to Jewish adults in our community? (Can be more than one)

HEALTH AND HUMAN SERVICES	63%
SOCIAL JUSTICE	42%
ARTS AND CULTURE	33%
ENVIRONMENT	30%
ISRAEL	29%
EDUCATION	29%

VOLUNTEERING



20%

HAVE VOLUNTEERED

WITH A JEWISH

ORGANIZATION

PHILANTHROPY

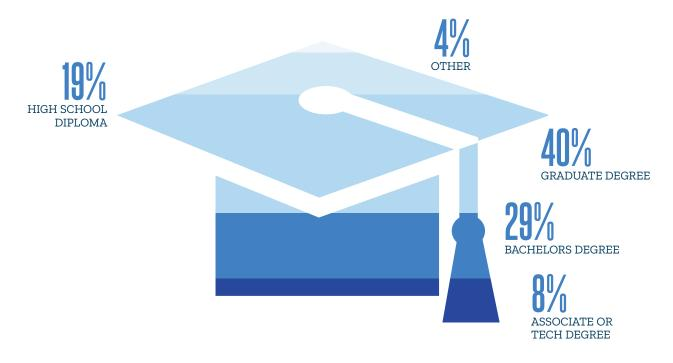


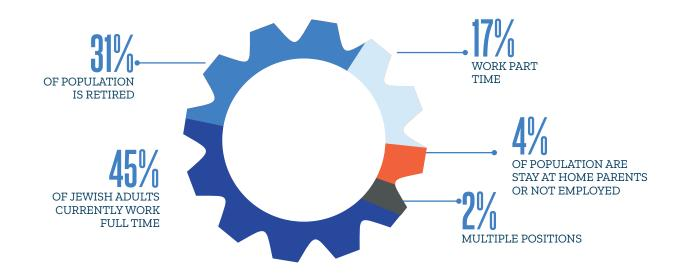
62%
OF JEWISH ADULTS HAVE
GIVEN TO A JEWISH
CHARITY



DONATED TO
THE JEWISH FEDERATION
OF DELAWARE









RECOMMENDATIONS AND NEXT STEPS

The Federation will embark on a strategic planning process in 2023 to take a deep dive into the data presented in the study. Brandeis presented the following recommendations as a jumping off point for further communal discussion:

- Promote activities across our multiple communities
- Support families in need
- Invest in Jewish education

To read the full 2022 Jewish Community Study, visit shalomdelaware.org/communitystudy.

Questions?

Contact Seth Katzen,
President and CEO
302.427.2100 or seth@shalomdel.org



Jewish Federation of Delaware protects and enhances the well-being of Jews worldwide through the values of *tikkun olam* (repairing the world), *tzedakah* (charity and social justice) and Torah (Jewish learning).



ShalomDelaware.org 302.427.2100